Collecting and evaluating speech recognition corpora for nine Southern Bantu languages

Jaco Badenhorst, Charl van Heerden, Marelie Davel and Etienne Barnard

March 31, 2009



African Advanced Institute for Information & Communications Technology Introduction ASR corpus design Project Lwazi Computational analysis

Conclusion

Outline

- Introduction
- Background:
 - ASR corpus design
 - The Lwazi ASR corpus
- Computational analysis
 - Approach
 - Analysis of phoneme variability
- Conclusion



Introduction	ASR corpus design	Project Lwazi	Computational analysis	Conclusion
•0	0	0000	00000000	00
		_		

Introduction

- Information flow in developing countries
 - Availability of alternate information sources is low in developing countries
 - Telephone networks (cellular) are spreading rapidly
- Spoken dialog systems (SDSs)
 - Widespread belief that impact can be significant
 - Speech-based access can empower semi-literate people
- Applications of SDSs
 - Education (Speech-enabled learning)
 - Agriculture
 - Health care
 - Government services



Introduction ○●	ASR corpus design	Project Lwazi	Computational analysis	Conclusion
	Introdu	ction		

Introduction

- To implement SDSs: ASR and TTS systems are needed
- Main linguistic resources needed for telephone-based ASR systems:
 - Electronic pronunciation dictionaries
 - Annotated audio corpora
 - Recognition grammars
- Challenges:
 - ASR only available for handful of African languages
 - Lack of linguistic resources for African languages
 - Lack of relevant audio for specific application (language used, profile of speakers, speaking style, etc.)



Introduction

Project Lwazi

Computational analysis

Conclusion

ASR audio corpus

- Resource intensive process
- Factors that add to complexity:
 - Recordings of multiple speakers
 - Matching channel and style
 - Careful orthographic transcription
 - Markers required to indicate important events (eg. non-speech)
- Size of corpora:
 - Corpora of resource-scarce languages tend to be very small (1-10 hours of audio)
 - Contrasts with speech corpora used to build commercial systems (hundreds to thousands of hours)





- I hree year (2006-2009) project commissioned by the South African Department of Arts and Culture
- Development of core speech technology resources and components (ASR, TTS, SDS, etc.)
- National pilot demonstrating potential impact of speech based systems in South Africa
- All 11 official languages of South Africa



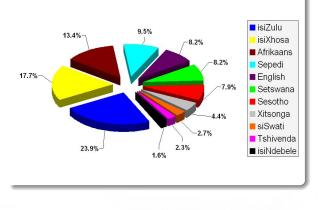
 Introduction
 ASR corpus design
 Project Lwazi
 Computational analysis
 Conclusion

 ○○
 ○
 ○
 ○○
 ○○
 ○○

Project Lwazi: Languages

• Distribution of home languages for South African population:

• 9 Southern Bantu languages, 2 Germanic languages





ASR corpus design

Project Lwazi

Computational analysis

Conclusion

Project Lwazi

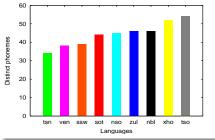
• ASR corpus:

Introduction

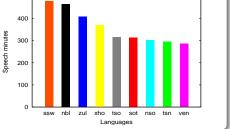
- Approximately 200 speakers per language
- Speaker population selected to provide a balanced profile with regard to age, gender and type of telephone (cellphone/landline)
- Read and elicited speech recorded over telephone channel
- 30 Utterances/speaker:
 - 16 Randomly selected from phonetically balanced corpus
 - 14 Short words and phrases













Amount of data within Lwazi ASR corpus

Introduction ASR corpus design Project Lwazi Computational analysis Conclusion •^^^^

Computational analysis

- Goal:
 - Understand data requirements to develop a minimal system that is practically usable
 - Use as seed ASR system to collect additional resources
 - Implications of additional speakers and utterances
 - Develop tools:
 - Provide indication of data sufficiency
 - Potential for cross-language sharing



Introduction	ASR corpus design	Project Lwazi	Computational analysis ○●○○○○○○	Conclusion
	Compu	tational an	alysis	

- Approach:
 - Measure acoustic variance in terms of the separability between probability densities by modelling specific phonemes
 - Statistical measure provides an indication of the effect that additional training data will have on recognition accuracy
 - Utilise the same measure as indication of acoustic similarity across languages



Introduction	ASR corpus design	Project Lwazi	Computational analysis ○○●○○○○○○	Conclusion
	Comput	tational an	alysis	

- Mainly focus on four languages here:
 - isiNdebele (nbl)
 - siSwati (ssw)
 - isiZulu (zul)
 - Tshivenda (ven)
- We report only on single-mixture context-independent models (similar trends observed for more complex models)
- Report on examples from several broad categories of phonemes (SAMPA) which occur most in target languages:
 - /a/ (vowels)
 - /m/ (nasals)
 - $\bullet~/b/$ and /g/ (voiced plosives)
 - /s/ (unvoiced fricatives)

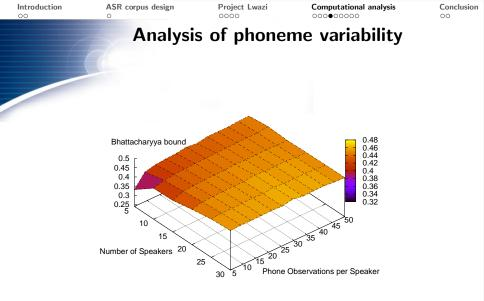


Figure: Speaker-and-utterance three-dimensional plot for the siSwati nasal /m/



 Introduction
 ASR corpus design
 Project Lwazi
 Computational analysis
 Conclusion

 00
 0
 0000
 0000
 000
 00

Number of phoneme utterances

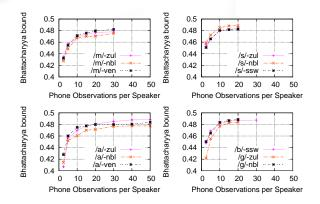


Figure: Effect of number of phoneme utterances per speaker on similarity measure for different phoneme groups using data from 30 speakers

 Introduction
 ASR corpus design
 Project Lwazi
 Computational analysis
 Conclusion

 00
 0
 0000
 00000
 0000
 00

Number of speakers

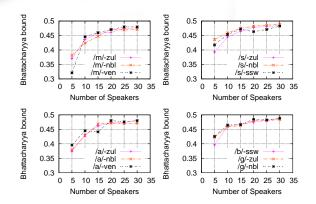


Figure: Effect of number of speakers on similarity measure for different phoneme groups using 20 utterances per speaker



Introduction ASR corpus design

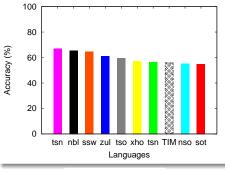
Project Lwazi

Computational analysis

Conclusion

Initial ASR Accuracy

Accuracy of phoneme recognisers



Tshivenda isiNdebele siSwati isiZulu Xitsonga isiXhosa Setswana N-TIMIT Sepeti Sesotio

- Developed initial ASR systems for all of the Bantu languages
- Test sets: 30 speakers per language
- ASR system is *phoneme recogniser*, with flat language model
- A rough benchmark of acceptable phoneme accuracy: N-TIMIT



Introduction	ASR corpus design	Project Lwazi	Computational analysis	Conclusion
00	0	0000	00000000	00
	luna et			

Impact of data reduction

Division factor of 8:

- Approximately 20 training speakers
- Correlate well with the stable phoneme similarity values

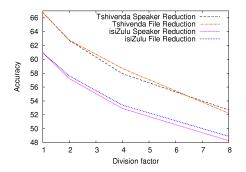


Figure: Reducing the number of speakers has (approximately) the same effect as reducing the amount of speech per speaker



Distances between phonemes

• Based upon proven stability of our phoneme models:

• Phoneme similarity between phonemes across languages

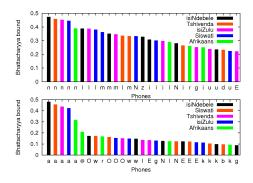


Figure: Effective distances for isiNdebele phonemes /a/ and /n/ and their closest matches.

Conclusion

- New method to determine data sufficiency
- Confirmed that different phoneme classes have different data requirements
- Our results suggest that similar phoneme accuracies may be achievable by using more speech from fewer speakers
- Based upon proven model stability we performed successful measurements of distances between phonemes of different languages



 Introduction
 ASR corpus design
 Project Lwazi
 Computational analysis
 Conclusion

 00
 0
 0000
 000000000
 000000000
 0000000000

Conclusion

- Project Lwazi website:
 - http://www.meraka.org.za/lwazi
 - More info
 - Download corpora (ASR, TTS)
 - Download tools
 - Contact details

